

## **Terminology**



- SEVP is the reengineered student and exchange visitor program
  - > Student and Exchange Visitor Program
- SEVIS is the Internet-based automated system
  - Student and Exchange Visitor Information System
- > CIPRIS was the pilot program
  - Coordinated Interagency Partnership Regulating International Students

#### **SEVIS Basics**



- > Who needs to use it?
  - Institutions accepting F, M, or J visa holders
- > Why?
  - > SEVIS is a federal mandate



## **SEVIS Objectives**



- Electronically capture, maintain, and monitor information relevant to students and exchange visitors
- Electronically facilitate compliance with regulations
- > Reduce data entry errors
- > Expedite data transfer
- > Minimize fraud
- > Provide information/data sharing



## **SEVP History**



1003

1996

- >World Trade Center bombing; student convicted
- >IIRIRA enacted

(Pub. L. 104-208, as amended by Pub. L. 106-396)



## Illegal Immigration Reform and Immigrant Responsibility Act (IIRIRA) §641



- Consult with Dept. of State (DoS) and Dept. of Education to establish a process for institutions to report on international students and exchange visitors
- > Establish electronic reporting
- Self-fund the program
- Collect, maintain, and monitor current information

## **SEVP History**



2996 2997

5000 5001

- >CIPRIS pilot project begins
- >SEVP development begins
- >SEVIS vendor conferences begin



## **SEVP History**



1996

2000 2001 SEP, 2001, 2001

- Terrorist attacks on the World Trade Center and Pentagon
- >USA PATRIOT Act enacted (Pub. L. 107-56)



#### **USA PATRIOT Act**



- Uniting and Strengthening America by Providing Appropriate Tools Required to Intercept and Obstruct Terrorism Act
- Domestic security
- Money laundering
- > Protect the border
- > Investigate terrorism
- Expand foreign student monitoring

## **SEVP History**



Sest. 5001 404. Dec. 5001

May. 2002

- >SEVIS test release available
- Enhanced Border Security and Visa Entry Reform Act of 2001
  (Pub. L. 107-173)



## Enhanced Border Security and Visa Entry Reform Act of 2001 §501



- > Strengthen the U.S. border
- Increase the anti-terrorism training for INS personnel
- Increase information sharing
  - > Law enforcement agencies
  - > Intelligence agencies
  - > Consular officers
  - > INS officials



## **SEVP History**



Sept. 2001 2001 1207 1211/2007 Fall 2007 1211/2007 1211/2007

- >SEVIS available (Real-Time Interactive)
- >Batch processing available
- >Full functionality and full compliance





## INS regulations 8 CFR 214.3(g)



- > Name, place, and date of birth
- Country of citizenship and address
- > Student status (full time vs. part time)
- Degree program (start/end date)
- > Practical training (start/end date)
- > Number of credits completed per year



## DoS regulations 22 CFR 62



- > Name, place, and date of birth
- Position in home country
- > US address (site of activity)
- Description of visitor program
- > Period of program duration
- Category of exchange visitor
- Source of financial support



## IIRIRA § 641



- Identity and current U.S. address of nonimmigrant
- Visa classification, date of visa issuance or classification granted
- Current academic or program status of nonimmigrant (i.e. in compliance, full-time, part-time)
- Academic disciplinary actions taken against a nonimmigrant due to criminal conviction

### **USA PATRIOT ACT §416**



- > Entry/exit information
- School registration or validation of program participation and notification of failure to report
- School name, code, and approval date or sponsor name, program number, and designation date
- Official contact for student at the institution
- Student budget

## Enhanced Border Security and Visa Entry Reform Act of 2001 §501



- Date of nonimmigrant enrollment or program participation
- Degree program and field of study
- Date of nonimmigrant termination of enrollment or program participation and reason
- Report any failure of nonimmigrant to enroll not later than 30 days after registration or program start date deadline



#### **Benefits of SEVIS**



- Replaces number of pages required per form
- Creates and reprints forms on laser printer at institution
- Reduces amount of data entry and re-entry
- Schools and sponsors no longer required to mail hard copies of forms

#### **Features of SEVIS**



- SEVIS will generate unique ID number for each participant
- Dependents will have separate and unique ID number linked to principal
- Sponsor numbers and school file numbers will contain an extra digit to allow for expansion
  - ➤ J Example: Current is P-1-1234, new number will be P-1-01234
  - > F/M Example: Current is LOS214F5678.000, new number will be LOS214F05678.000



## **Changes for Institutions**



- Additional legislative reporting requirements incorporated
  - Validating that a student or exchange visitor has begun program within 30 days of start date
  - > Reporting a change of U.S. address
  - Identifying if student or exchange visitor has completed program or been terminated
  - Identifying changes in names, addresses, and dependents



#### **SEVIS User Roles**



- PDSO Principal Designated School Official
  - Create, update, save, submit, and print I-17,
     I-20 information and assign officials
- DSO Designated School Official
  - Create, update, save, submit, and print I-17 and I-20 information
- INS Headquarters and District Office personnel



#### **Proposed SEVIS User Roles**



- Responsible Officer / Alternate Responsible Officer (RO/ARO)
  - > Create, update, save, submit, print
    - > DS-2019 (formerly Form IAP-66)
    - > DS-3036 (formerly Form IAP-37)
    - > DS-3037 (formerly Form IAP-87)



### **Proposed SEVIS User Roles**



- Department of State (Exchange Visitor Program)
  - Review requests for designation, reinstatement, change of category, and extension beyond maximum duration of participation within the Exchange Visitor Program regulations (22 CFR 62)



#### **SEVIS Initial Release**



- Institutions accepting F and M visa holders
  - Collect data required by 8 CFR 214.3 (g)
  - Certify and update school informationI-17
  - Create, update, and print student recordI-20



#### **SEVIS Initial Release**



- > Generate status alerts such as:
  - Saved Record(s) Marked Complete
  - Students within 45 days of program end date
- > Produce reports such as:
  - Detailed Student Report Initial and Active Status
  - Detailed Dependent Report Active Status





- Institutions sponsoring J visa participants
  - Apply for designation, amendment and/or re-designation of exchange visitor program
    - > DS-3036
  - Create, update, and print exchange visitor records
    - > DS-2019





> Advise the Department of a change in name of the program sponsor; update information on the program sponsor (e.g., address, telephone and fax numbers); add and/or delete RO and/or ARO; request forms and brochures; and, notify the Department that a program is being canceled by the program sponsor

> DS-3037





- > Produce reports such as:
  - Annual Report J1 Exchange Visitor
     Program U.S. Department of State
    - > Created on-line
    - Category fields identified and populated automatically
  - Secondary Student Placement Report
    - Used to report final host family and school placements
    - Placement dates are August 31 and January 15





- > Generate status alerts such as:
  - Exchange Visitor(s) Nearing the Program End Date in 60 Days or Less
    - Will reduce number of reinstatement requests
  - Child Dependent(s) Nearing Their 21stBirthday in 90 Days or Less
    - > Provides time to request another visa type or prepare to return home
  - All but 20% of DS-2019 form allotment has been depleted
    - > Ensures sufficient time to request re-supply



# Changes within the Exchange Visitor Program



- Student category broken down to develop trends
- Provides for breakdown of participants in trainee category by specialty and non-specialty
- Department's 4-digit subject/field codes will be replaced by Department of Education's CIP-2000 codes
- Incorporates additional legislative reporting requirements

#### F and M Enrollment



- Schools to use SEVIS I-17 to enroll in SEVIS
- > Pre-enrollment began July 1, 2002
- Mandatory enrollment required by January 30, 2003
- > All schools will be investigated
- Payment of fees are made electronically through PAY.GOV



## **SEVIS Security**



- System utilizes strong user identification, authentication and encryption
- User's profile will determine viewable data
- Architecture provides a seamless approach to data and information sharing over a broad range of systems within INS and across agency boundaries



## Real-Time Interactive Vs. Batch



#### Real-Time Interactive

Direct entry into SEVIS by the user in real-time

Person-to-System

### **Batch Process**

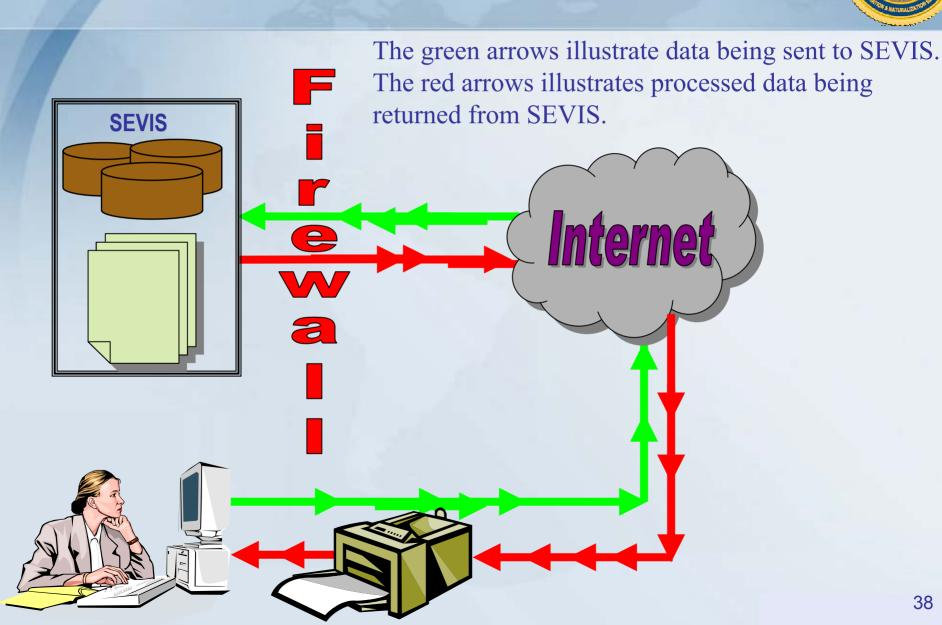
Uploading data to SEVIS by the application or vendor software

System-to-System



### **SEVIS** Real-Time Interactive





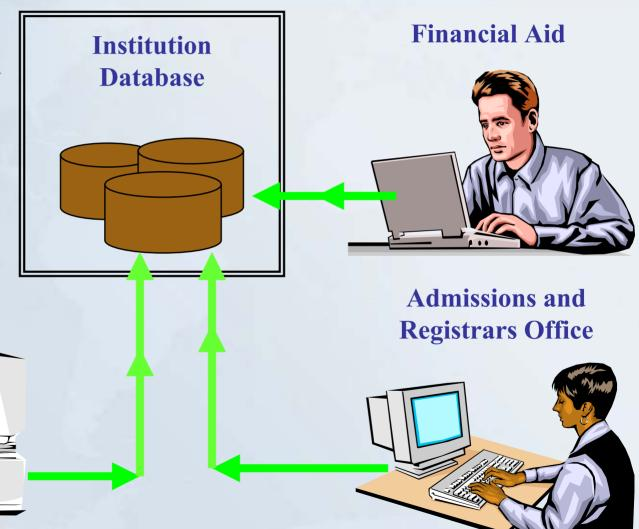
## **SEVIS Batch File Processing**



Using the Batch method requires a
Legacy system or
Third Party Software

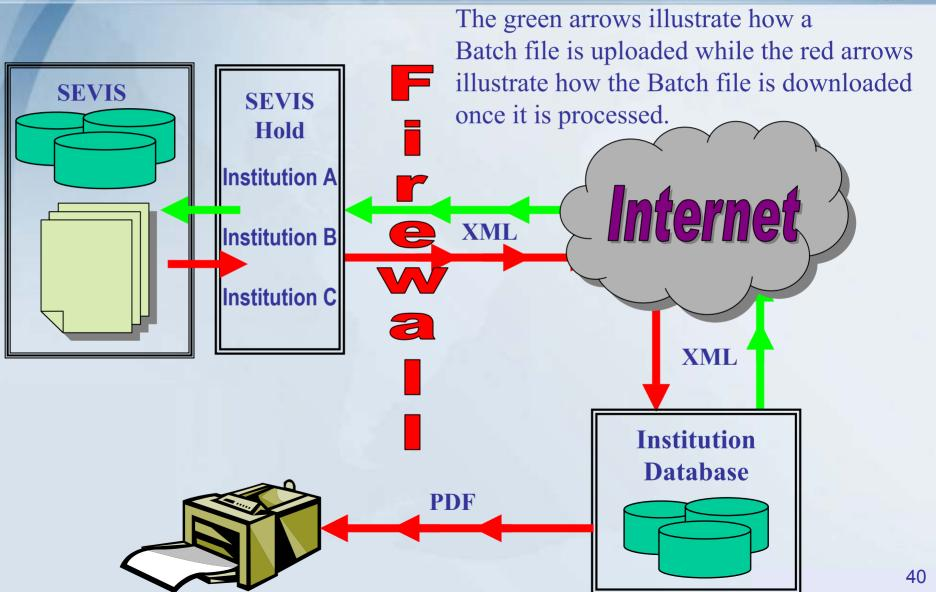
**International** 

**Student Office** 



## **SEVIS Batch File Processing**





# **Technical Requirements** (Real-Time Interactive)



- > Internet access
- Internet Explorer 5.0 or higher or Netscape 4.7 or higher
- > 800x600 pixels
- > Adobe Acrobat Reader 5.0 or higher
- > Laser quality printer (600 dpi)



# **Technical Requirements** (Batch)



- > Internet access
- Digital certificate from VeriSign
- Software capable of creating an XML file containing student or exchange visitor information
- Laser quality printer (600 dpi)



# **SEVIS Real-Time Interactive Preparations**



- Connect to SEVIS
  - https://egov.ins.usdoj.gov/sevis/
- > Select Register for New Account
- Provide Name, Address, e-mail Address, Telephone Number, and Name of Institution and submit request
- Receive login ID and SEVIS link via email



## **SEVIS Batch Preparations**



- Provide vendor or IT department with technical specifications
  - http://www.ins.usdoj.gov
- Obtain required Digital Certificate
- Coordinate with the SEVIS Help Desk to conduct test of Batch application
- After successfully testing, notify the SEVIS Help Desk and register as a Batch user through SEVIS Real-Time Interactive





### **INS Web Site**

**Business or** 

Temporary

Workers

Students

Inter-Country Adoptions

Employer Information

Status

Asylum Refugees

Pleasure Visitors

**Exchange Visitors** 

Temporary Protected

Humanitarian Parole

SAVE (Verification Program)





SEVP has an Internet-based system named the Student and Exchange Visitor Information System (SEVIS), which provides tracking, monitoring, and access to accurate and current information on non-immigrant students (F and M visa) and exchange visitors (J visa). SEVIS enables schools and program sponsors to transmit electronic information and event notifications via the Internet to the INS and the Department of State throughout a student or exchange visitor's stay in the United States. SEVIS allows printing of the appropriate forms and also provides reminders, alerts, and basic reporting capabilities.

In an age where information is key, SEVIS is a source of timely and accurate information for educational institutions and government agencies which are tasked with assisting and overseeing the many international visitors who have chosen to pursue an education in this country. The Student and Exchange Visitors Program is directed by the INS in partnership with the Department of State and the Department of Education.

#### SEVP and SEVIS Orientation

Presentation on how SEVP and SEVIS work

Pending SEVIS Fee Collection Rule Withdrawn from OMR

http://www.ins.usdoj.gov/graphics/services/tempbenefits/sevp.htm



## **User Manuals**



- > Temporary Users
- Designated School Officials
- > Responsible Officers
- > INS Officers



## Helpdesk



The SEVIS Helpdesk provides ongoing application support

1-800-892-4829

The INS National Customer Service Center provides information on INS benefits and services

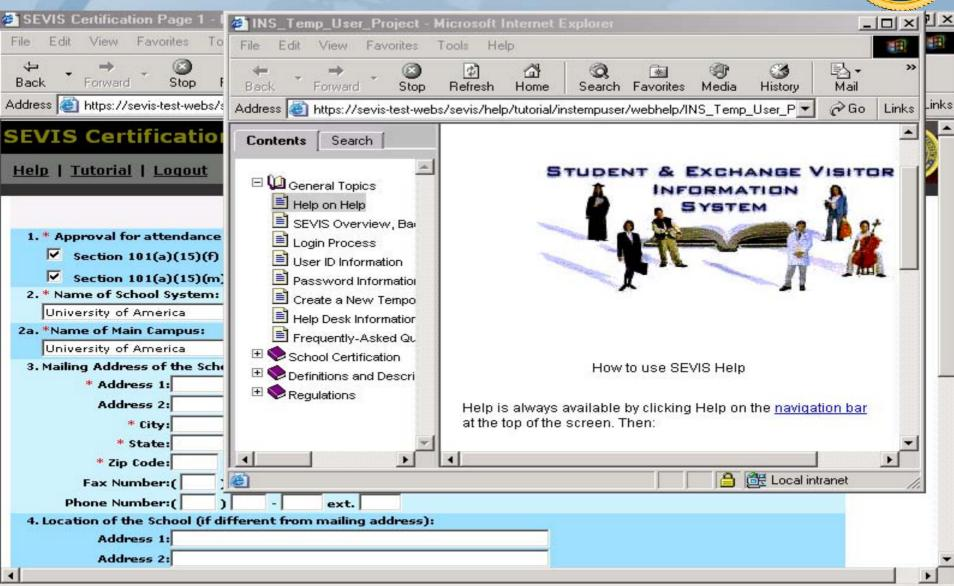
1-800-375-5283

INS District Offices provide local resources to support institutions

## On-Line SEVIS Help



CH Local intranet



## **On-Line SEVIS System Demo**



